## THE NHS FINANCE FUNCTION

2015

## **ENGLAND**

OVERALL STAFF



62%

38% ARE MEN DIRECTOR LEVEL



**26%** ARE WOMEN

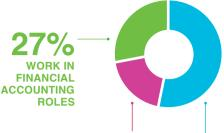
74%



THERE ARE

16,211

NHS FINANCE STAFF IN



20%

WORK IN FINANCIAL SERVICE ROLES 53%
WORK IN
FINANCIAL
MANAGEMENT

**ROLES** 

7 7

2,937
WORK FOR COMMISSIONING ORGANISATIONS



12,466
WORK FOR PROVIDER TRUSTS



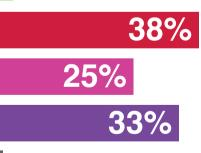
DIRECTORS 3%

AGENDA FOR CHANGE BAND 7 TO VERY SENIOR MANAGER

AGENDA FOR CHANGE BANDS 5 & 6

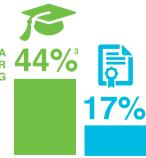
AGENDA FOR CHANGE BANDS 1 TO 4

COVERED BY OTHER PAYSCALES



1%





HAVE OTHER FINANCE QUALIFICATIONS RELEVANT TO THEIR ROLE

## OF 526 FINANCE STAFF SURVEYED... <sup>4</sup>

THE AVERAGE JOB SATISFACTION

 $6.7/_{10}$ 



64%

WOULD LIKE TO SPEN THE REST OF THIER CAREER IN THE NHS

89%

FELT THEIR FINANCE DEPARTMENT PROVIDES VALUE TO THIER ORGANISATION





PROVIDER ORGANISATION STAFF ACCOUNT FOR

77%

OF NHS STAFF

74%

OF FINANCE STAFF
CURRENTLY WORKING
IN THE NHS BELIEVE
NHS FINANCE
CAREERS OFFER
SUFFICIENT
OPPORTUNITIES FOR
DEVELOPMENT



Source: The NHS Finance Function in 2015: England (HFMA / FSD NETWORK)

- 1 Finance staff numbers as at the end of June 2015.
- 2 Financial accounting includes accounts payable, accounts receiveable and treasury management. Financial management includes financial planning, management accounts, performance, commissioning, costing and contracting. Financial services includes audit, payroll, financial systems, projects and administration and secretarial.
- 3 The main accountancy qualifications held by NHS finance staff are those offered by CCAB member bodies and by CIMA.
- 4 The survey of NHS finance staff took place in October 2015.



